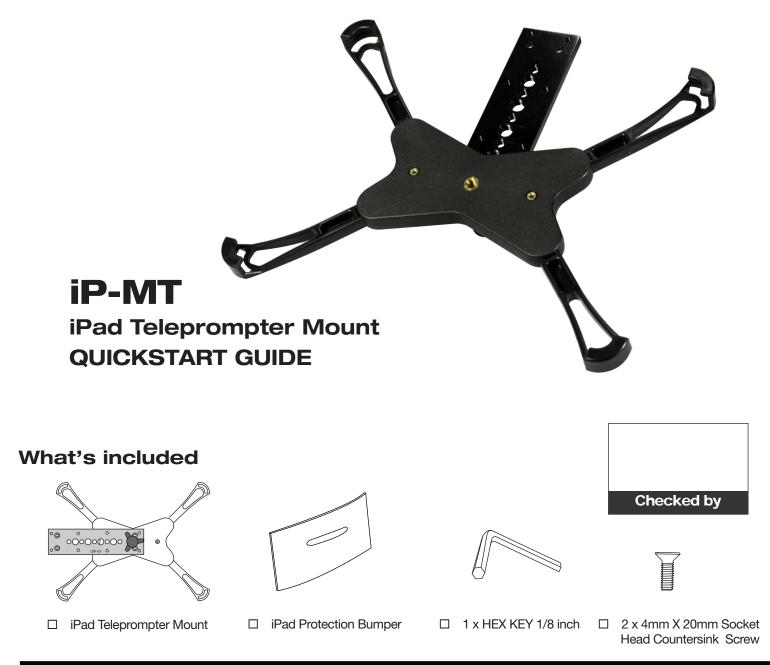
ikan www.ikancorp.com



CONDITIONS OF WARRANTY SERVICE

- Free service for one year from the day of purchase if the problem is caused by manufacturing errors.
- The components and maintenance service fee will be charged if the warranty period has expired.

Free Service will not be Provided in the Following Situations: (*Even if the product is still within the warranty period.)

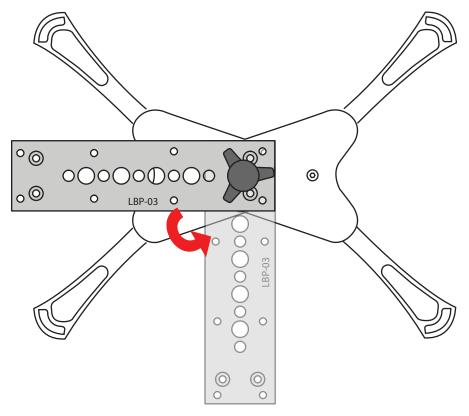
- Damage caused by abuse or misuse, dismantling, or changes to the product not made by the company.
 - Damage caused by natural disaster, abnormal voltage, and environmental factors etc.

iP-MT

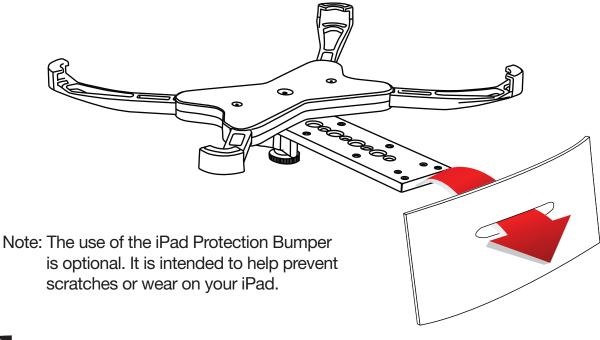
iPad Teleprompter Mount QUICKSTART GUIDE

GETTING STARTED

1. Loosen the thumb screw. Turn LBP-03 90° and tighten it.



2. Slide the iPad Mount through the iPad Protection Bumper.



ikan

iPad Teleprompter Mount QUICKSTART GUIDE

3. Fit Frame to iPad Mount. Secure with 2 x Socket Head Countersink Screw.

