X-CAGE KIT QUICKSTART GUIDE



CONDITIONS OF WARRANTY SERVICE

- Free service for one year from the day of purchase if the problem is caused by manufacturing errors.
- The components and maintenance service fee will be charged if the warranty period has expired.

Free Service will not be Provided in the Following Situations: (* Even if the product is still within the warranty period.)


- Damage caused by abuse or misuse, dismantling, or changes to the product not made by the company.
- Damage caused by natural disaster, abnormal voltage, and environmental factors etc.



X-CAGE KIT PARTS




☐ 1 x TOP PLATE



☐ 1 x BOTTOM PLATE







☐ 2 x THUMB SCREWS



☐ 2 x GRIP BAR WITH STUD ADAPTER



☐ 4 x GRIP BAR



☐ 1 x STANDARD ALLEN WRENCH

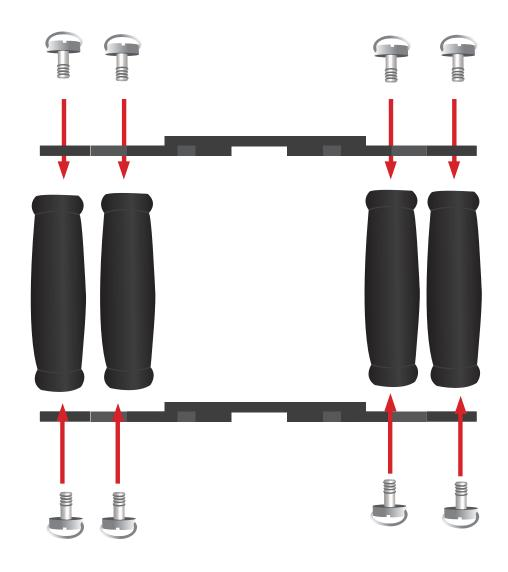


☐ 1 x METRIC ALLEN WRENCH



X-CAGE KIT STEP 1

Thread D-Ring Screw into Handles





X-CAGE KIT STEP 2

Insert Grip Bar into 15RDA and tighten Thumb Screws

