V17e-FK 17 inch HD Monitor Field Kit QUICKSTART GUIDE



What's included

- □ V17 HD Monitor
- □ Rack Ear (Pair)
- □ 9mm x 3mm Screw (8) □ SP17 Screen Protector
- Table Stand
- □ AC Power Cord
- □ SH17 Sunhood
- □ YK17 Monitor Yoke
- 10mm x 4mm Screw (4) D Pro Battery Kit (check one): [V17PBK-A] [V17PBK-S]

CONDITIONS OF WARRANTY SERVICE

- Free service for one year from the day of purchase if the problem is caused by manufacturing errors.
- The components and maintenance service fee will be charged if the warranty period has expired.

Free Service will not be Provided in the Following Situations: (* Even if the product is still within the warranty period.)

- Damage caused by abuse or misuse, dismantling, or changes to the product not made by the company.
- Damage caused by natural disaster, abnormal voltage, and environmental factors etc.

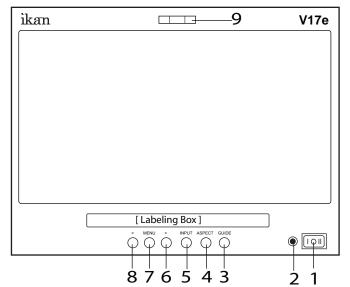
ikan www.ikancorp.com

3903 Stoney Brook Dr. Houston TX 77063 1.713.272.8822 support@ikancorp.com © 2010 ikan Corporation. All right reserved

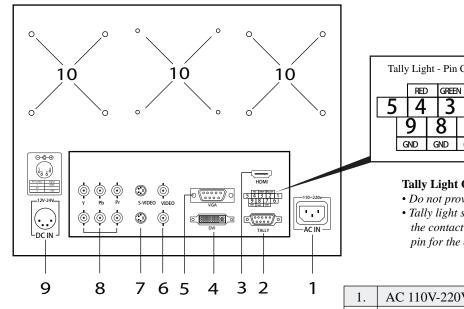
Checked by


V17e-FK

17 inch HD Monitor Field Kit QUICKSTART GUIDE



1.	POWER	Power switch (I = AC On, O = Off, II = DC On)
2.	LAMP	Power signal indicator
3.	GUIDES	On-screen guide: 4:3 or 16:9
4.	ASPECT	Aspect ratio: 4:3 or 16:9
5.	INPUT	A/V (Composite), S-Video, SD/HD Component, HDMI
6.	>	While in MENU mode, toggle as up adjust setting
7.	MENU	Access to all monitor settings: Brightness, Hue, etc.
8.	<	While in MENU mode, toggle as down adjust setting
9.	LAMP	Tally Lights





Tally Light Operation

• Do not provide power to tally connections.

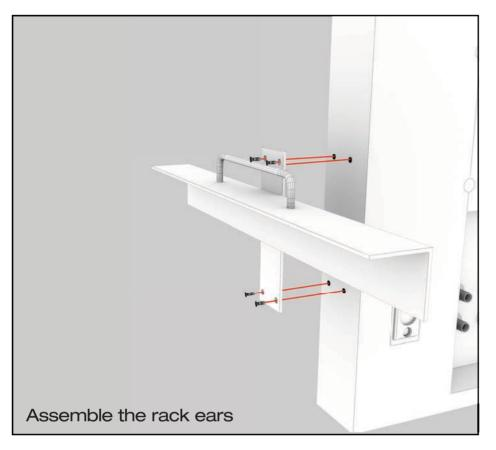
• Tally light system is unpowered and works by closing the contact between any of the grounding pins and the pin for the desired LED color.

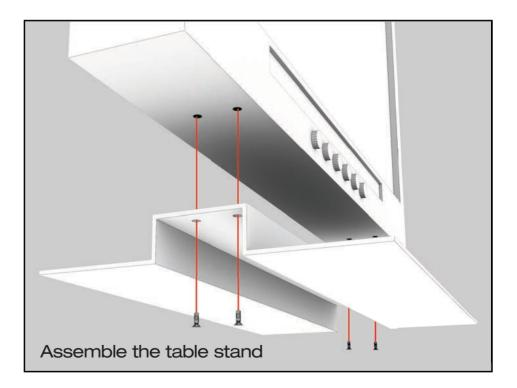
1.	AC 110V-220V Power Connection	
2.	Tally	
3.	HDMI Input	
4.	DVI Connection	
5.	VGA Connection	
6.	A/V - I/O for standard definition composite signal	
7.	S-Video - I/O for standard definition S-Video signal	
8.	Component - I/O for standard definition, 720p, and 1080i HD signals	
9.	DC 12V-24V Power Connection	
10.	100mm Holes for Vesa Mount / Pro Battery Mounting Plates	

\mathbf{T}

V17e-FK

17 inch HD Monitor Field Kit QUICKSTART GUIDE





ikan

www.ikancorp.com