PBK-S-X

Pro Battery Adapter Kit for V-Mount w/ XLR P-Tap QUICKSTART GUIDE



What's included

- M-S Battery Plate
- Pro Adapter Plate
- \Box 4 x M4x.07 x 8mm Metric Socket Head Screw \Box Hex Key
- XLR Power Tap Cable

Checked by

CONDITIONS OF WARRANTY SERVICE

- Free service for one year from the day of purchase if the problem is caused by manufacturing errors.
- The components and maintenance service fee will be charged if the warranty period has expired.

Free Service will not be Provided in the Following Situations: (* Even if the product is still within the warranty period.)

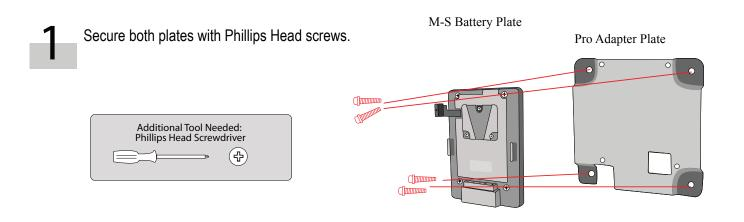
- Damage caused by abuse or misuse, dismantling, or changes to the product not made by the company.
- Damage caused by natural disaster, abnormal voltage, and environmental factors etc.

ikan www.ikancorp.com

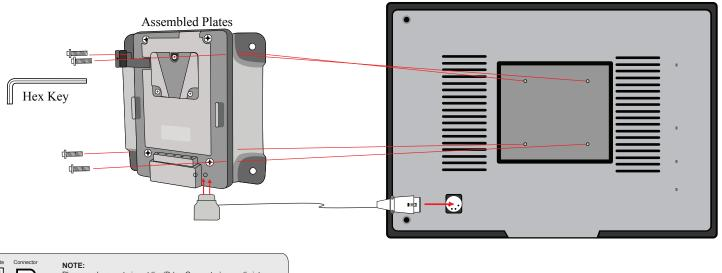
3903 Stoney Brook Dr. Houston TX 77063 1.713.272.8822 support@ikancorp.com © 2010 ikan Corporation. All right reserved

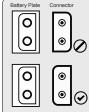
PBK-S-X

Pro Battery Adapter Kit for V-Mount w/ XLR P-Tap QUICKSTART GUIDE



Attach the assembled plates to the monitor with M4x.07 x 8mm Metric Socket Head Screws. And, connect the XLR to Power Tap Cable.





NOTE: Please make sure to insert the 'D-tap Connector' correctly into the battery plate to insure the proper polarity ('D'shape of the D-tap cable to the 'D' shape of the battery adapter [See diagram]). Failure to do so may result in damage to the battery plate and/or to the product or products connected to the battery plate. The ikan Corporation takes no responsibility for damage to any product occurring as a result of the incorrect insertion of the D-Tap Connector to the battery plate.

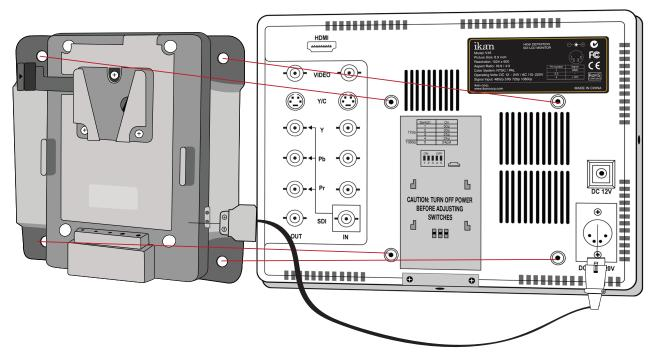
ikan

www.ikancorp.com

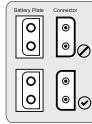
PBK-S-X

Pro Battery Adapter Kit for V-Mount w/ XLR P-Tap QUICKSTART GUIDE

VX9 Monitor Connection



** VX9 Monitor is not included in the Pro Battery Kit.



NOTE:

Please make sure to insert the 'D-tap Connector' correctly into the battery plate to insure the proper polarity ('D'shape of the D-tap cable to the 'D' shape of the battery adapter [See diagram]). Failure to do so may result in damage to the battery plate and/or to the product or products connected to the battery plate. The ikan Corporation takes no responsibility for damage to any product occurring as a result of the incorrect insertion of the D-Tap Connector to the battery plate.



www.ikancorp.com